


# Anvil® Ladies Tri-Blend Tee. 6750L




- 4.2-ounce, 50/25/25 poly/combed ring spun cotton/rayon
- Semi-fitted contoured silhouette with side seam
- TearAw ay TM label
- Seamed collar
- Shoulder-to-shoulder taping
- Double-needle sleeves and curved bottom hem
- Please note: This product is transitioning from Anvil labels to Anvil by Gildan labels. Your order may contain a combination of both labels.

### **CARE INSTRUCTIONS**

Machine w ash w arm, inside out, w ith like colors. Only non-chlorine bleach. Tumble dry medium. Do not iron if decorated. Do not dry clean.

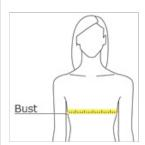


front



back

### HOW TO MEASURE



## BUST

Measure under the arm and around the fullest part of the bust with arms down, keeping tape horizontal.

### SIZE CHART

	XL	2XL	XS	M	L	S
Chest	16-18	20-22	0-2	8-10	12-14	4-6

#### COLOR INFORMATION

Please note: PMS code information is shown only when an exact match is available.



Black PMS 426C

Heather Dark Grey PMS COOL GRAY 11C

Heather Galapagos Blue PMS 632C



Heather Grey PMS 422C

Heather Red PMS 193C



White