

Port & Company $^{\circledR}$ Long Sleeve Fan Favorite $^{\intercal\intercal}$ Blend Tee. PC455LS




No matter what you are a fan of, this ultra-soft ring spun cotton/poly blend tee will match your enthusiasm.


- 4.5-ounce, 60/40 ring spun cotton/poly
- CVC blend
- 4.5-ounce, 99/1 ring spun cotton/poly (Ash)
- Removable label for comfort and relabeling
- 1x1 rib knit neck
- Shoulder to shoulder taping
- Due to the polyester blend in this fabric results may vary depending on equipment and pre-treat used. Please consult with your supplier for recommendations. Testing preproduction is always recommended. White is not recommended for DTG printing.

CARE INSTRUCTIONS

Machine w ash cold w ith like colors: only non-chlorine bleached w hen needed, tumble dry low. Do not iron.

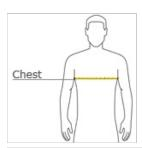


front



back

HOW TO MEASURE



CHEST WIDTH

Measure under the arm and around the fullest part of the chest with arms down, keeping tape horizontal.

SIZE CHART

Ash

	S	М	L	XL	2XL	3XL	4XL
Chest	35-37	38-40	41-43	44-46	47-49	50-53	54-57

COLOR INFORMATION

Please note: PMS code information is shown only when an exact match is available.



Black Heather PMS 433C Bright Red Heather

Graphite Heather PMS COOL GREY 10C Let Black

Jet Black
PMS NTR BLACK
C

Team Navv

Team Navy Heather PMS 533C

True Roy al Heather PMS 7687C

White